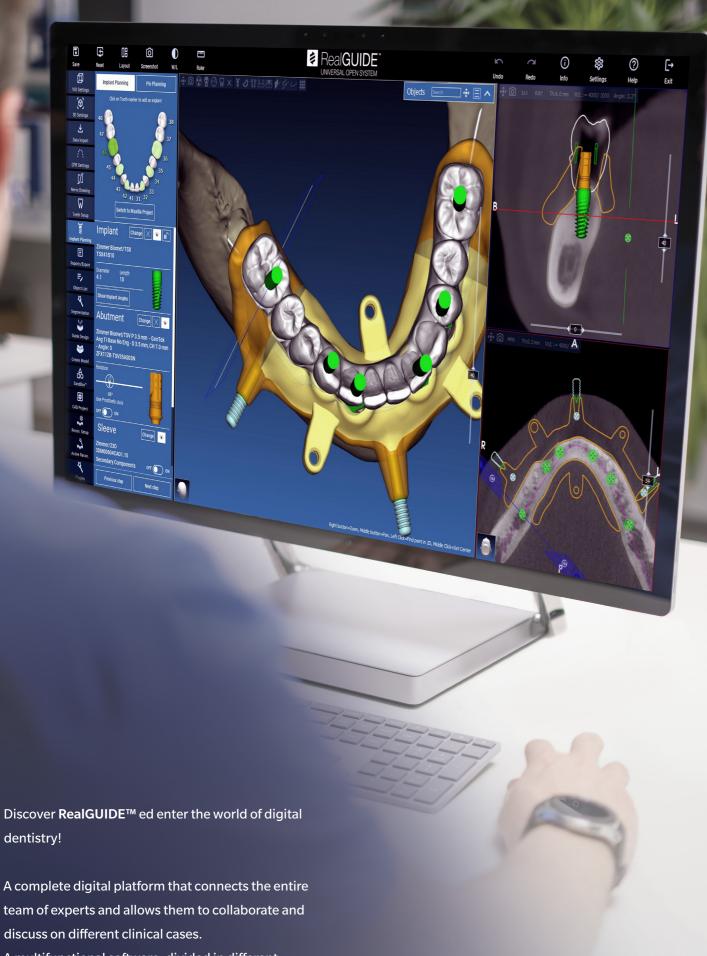


# **RealGUIDE<sup>™</sup> Software Suite**



### Evolving Dentistry Through Technology





### RealGUIDE™ Everything you need

The chance of placing a dental implant in the planned position is priceless! Add also the possibility of a mini-invasive and predictable surgery, supported by a functional and aesthetic design of the final prosthesis.

RealGUIDE™ oprovides you with everything you need for a precise and safe planning of your clinical cases. The software consists of different modules that can be combined for advanced diagnosis, implant placement, advanced surgical guide design and prosthetic modelling.





Universal platform for diagnosis, implant planning, surgical guide and prosthesis modelling, compatible with DICOM and STL files

Extremely easy to use! Manage your patient with the tap of a finger

|    | _   |
|----|-----|
|    | -   |
| 54 | === |
| r  |     |

Share and discuss your clinical cases with your colleagues, dental technician or specialist, through the integrated communication system

CE (class IIA) and FDA (class II)

accordance with ISO 13485:2016

certified, quality system in

Open to all implant systems and accessible teveryone, by offering multiple licensing options suited to doctors, dental technicians and students



PC, MAC and mobile platforms (Apple iOS) native system

team of experts and allows them to collaborate and discuss on different clinical cases. A multifunctional software, divided in different modules and suitable to all your needs.








Patients' data are always available on the Cloud platform



Low initial investment due to the monthly subscription for the complete platform



Powerful artificial intelligence algorithms at your disposal in the most critical steps of planning and modelling

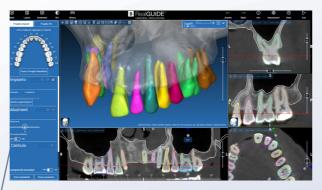


### **SANDBOX**<sup>TM</sup>

A very powerful modelling environment to unleash your creativity and project the most suitable implant-prosthetic rehabilitation for your patient. Simplify your workflow and create customized modelling environments with individual protocols and libraries. Generate STL files in a fully integrated parametric modelling environment: cut, split, merge and repair every STL file you want.

Here are just a few examples of the infinite types of modelling available:

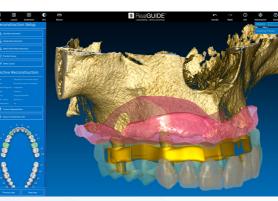
- Stackable and bone resection guides
- Customized bone grafts
- Models
- Customized bars
- Prosthetic connectors
- Partial frameworks
- Sub-periosteal grids and implants



### **ARTIFICIAL INTELLIGENCE**

Case after case RealGUIDE<sup>™</sup> learns and grows with you assisting you in the most critical steps: STL and DICOM files matching, bone and single teeth segmentation as well as recognition and automatic extraction of crowns from imported files.


- Automatic panoramic curve tracking
- Assisted DICOM/STL and STL/STL matching
- Bone and single teeth segmentation
- Automatic crown extraction from 3D files



### **INTEGRATED CAD MODULE**

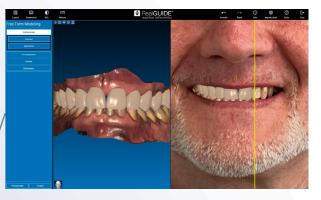
A prosthetic modelling platform integrated with the other RealGUIDE<sup>™</sup> modules. Say goodbye to constant exchange of files between different software: keep everything in a single working environment. Included prosthetic features:

- Crowns and bridges
- Bars and overdentures
- Temporary bridges
- Complete and partial removable prosthesis
- Immediate load temporary restorations
- Model Creation
- Bite Splints
- Virtual Articulation System
- Advanced Teeth Setup



4





### **ADVANCED TEETH SETUP**

The new TEETH SETUP workflow is available in the PRO module and following. Design your wax-up from the teeth library in relation to the antagonist arch with a few clicks. You can also impor your patient's photo for an aesthetic and functional design.



### **REALGUIDE**<sup>TM</sup> SOFTWARE SUITE Amodule for any needs

LICENSES AVAILABLE FOR PURCHASE OR **SUBSCRIPTION** (monthly or annual)





FREE MODULE FOR DATA IMPORT AND DIAGNOSIS



•

•

- Create your patient folder
- Share your projects with other RealGUIDE<sup>™</sup> users through the CLOUD and and communicate thanks to the integrated chat
- Analyze DICOM images and modify 3D files. Match your files using the Al algorithm
- Automatically trace the panoramic curve • and draw the mandibular canal



**DIAGNOSIS AND IMPLANT PLANNING** APP Available for iOS

**20 PATIENTS** 

- Communicate in a clearer way with your patients
- on iPad/iPhone
- starting from projects created on your computer license (not available for CAD only versions)

- Visualize DICOM and 3D files and chat
- Make diagnosis and implant planning

PRO **IMPLANT PLANNING AND ADVANCED 3D DIAGNOSIS MODULE** 

- **50 PATIENTS**
- Create your implant project using prosthetic components to get a prosthetically-guided planning
- Get access to a wide and completely open implant library, available on the CLOUD
- Create your implant project using prosthetic components to get a prosthetically-guided planning
- Create a wax-up from library with the new Teeth Setup features
- Export your projects and drill reports





**IMPLANT PLANNING AND GUIDE** 



Model all types of surgical guides starting . from your implant planning

**MODELLING MODULE** 

- Take advantage of the included Sandbox™ module to unleash your creativity and . project the most suitable implantprosthetic rehabilitation for your patient
- Create anatomical models with analogue holes from your implant projects
- Export surgical guides, models, scan • abutments associated to your project in STL format for 3D printing and milling
- Create temporary immediate loading with reinforcement bar starting from the implant project
- Construct temporary shell elements (also on definitive healing abutments)
- Design cemented crowns and bridges on implants from teeth library or wax-up Design digital mock-ups with and without gingiva on residual teeth, bars
- and implants
- Create profile bars with attachments Integrated Sandbox<sup>™</sup> module
- Virtual articulator and diagnostics mandibular movements
- Smile analysis with facial scans and/or photographs
- and ready for CAM programs
- Direct interface with Millbox® and Hyperdent<sup>®</sup>







Export your work in STL format, oriented



Take advantage of the comprehensive platform that integrates START, APP, PRO, DESIGN and CAD

CAD+

A complete system at your disposal for digital workflow management: data import, implant planning, surgical guides creation and design of any prosthetic restoration in a single integrated environment for both dentists and dental technicians

## BOOST YOUR KNOWLEDGE

The 3Diemme Team experience at your disposal to deepen your RealGUIDE<sup>™</sup> Software Suite knowledge. Multiple solutions to meet all your needs!



### **VIDEO TUTORIAL**

Over 50 short videos illustrating the main features of each software module.

Watch them from your studio or your sofa at home, wherever and whenever you want!

#### HELPDESK

A doubt is nagging at you or something is not working? Visit our Helpdesk page and find what's right for you! A large number of frequently asked questions allows you to learn more about RealGUIDE<sup>™</sup> commercial and techinical details. A completely open platform at your disposal 24 hours a day. If you have any uncertainties, take advantage of the ticketing platform and chat directly with a member of our team!

#### **E-LEARNING PLATFORM**

Coming soon: a web-based learning platform to guide you through your implant-prosthetic rehabilitation workflows! Build your RealGUIDE™ workflow step by step, save it and share it!

#### **ON-SITE COURSES**

Visit us at our premises for live training on the software. You will have the opportunity to learn more about the RealGUIDE<sup>™</sup> modules and meet the team. Different types of courses and dates available.

### **CUSTOMIZED COURSES**

Do you have specific inquiries that none of the courses programs meet? Contact us to schedule a course tailored to your needs: online or in-house trainings at your disposal!

#### ASSISTANCE

Don't forget the possibility of purchasing 1to1 support hours directly from our website. Whether it is implant planning, prosthetic modelling or a customized session to deepen your knowledge of the software, we are here for you. After you have made your purchase please contact us to schedule the date, time and topics of the training

### Find everything here



SCAN ME

